

H4027E

RETRACTABLE ELECTRICAL HANDBALL GOALS

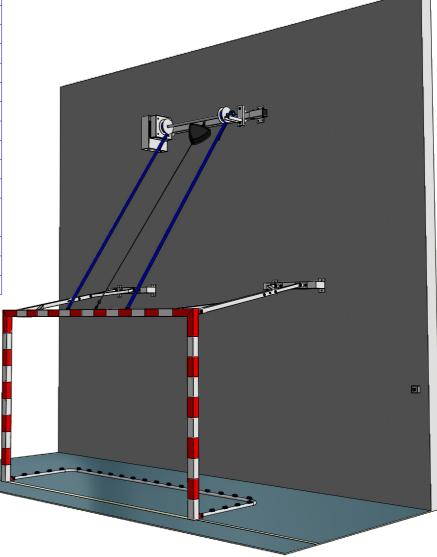
| List of pieces | | | |
|---|---------|-------------------------------------|-----|
| 1 Front face of the adjustable goal 2 Net riser bar 3 Front arm 2 4 Rear arm 2 5 Wall pivot 6 Wall support of the pivots points 7 Tree of lift 1 8 Bearing support 9 Roller support 1 10 Lift support 1 11 Murale fixation of the lift support 1 12 Blocking plate 1 13 Housing roller 1 14 Cotter pin 1 15 Washer of blockage 1 16 Stop-fall (sold separately) 1 17 Strap 1 18 Control box 1 19 Screw TH M10 x 90 2 20 Screw TH M10 x 80 2 1 Screw TH M10 x 30 4 21 Screw TH M10 x 30 2 2 Screw TH M10 x 30 2 3 Flat washer Ø10L 2 4 Brake nut M10 2 5 Screw TH M8 x 20 2 6 Washer fan-shaped Ø8 1 7 Screw TH M6 x 20 2 8 Screw TH M6 x 20 2 8 Screw TH M6 x 20 2 8 Screw TH M6 x 20 3 Flat washer fan-shaped Ø8 1 5 Screw TH M6 x 20 2 8 Screw TH M6 x 20 3 Flat Washer fan-shaped Ø8 3 Flat Screw TH M6 x 20 3 Flat Washer fan-shaped Ø8 3 Flat Screw TH M6 x 20 3 Flat Washer fan-shaped Ø8 3 Flat Screw TH M6 x 20 3 Flat Washer fan-shaped Ø8 3 Flat Screw TH M6 x 20 3 Flat Washer fan-shaped Ø8 3 Flat Screw TH M6 x 20 3 Flat Washer fan-shaped Ø8 3 Flat Screw TH M6 x 20 3 Flat Washer fan-shaped Ø8 3 Flat Screw With large round head M6 x | | List of pieces | |
| 2 Net riser bar 1 3 Front arm 2 4 Rear arm 2 5 Wall pivot 4 6 Wall support of the pivots points 2 7 Tree of lift 1 8 Bearing support 1 9 Roller support 1 10 Lift support 1 11 Murale fixation of the lift support 2 12 Blocking plate 6 13 Housing roller 1 14 Cotter pin 1 15 Washer of blockage 1 16 Stop-fall (sold separately) 1 17 Strap 2 18 Control box 1 19 Screw TH M10 x 90 4 20 Screw TH M10 x 80 4 21 Screw TH M10 x 30 4 22 Screw TH M10 x 30 4 23 Flat washer Ø10L 36 24 Brake nut M10 18 25 Screw TH M8 x 20 1 <td>ARTICLE</td> <td>DESIGNATION</td> <td>QTE</td> | ARTICLE | DESIGNATION | QTE |
| 3 Front arm 2 4 Rear arm 2 5 Wall pivot 4 6 Wall support of the pivots points 2 7 Tree of lift 1 8 Bearing support 1 9 Roller support 1 10 Lift support 1 11 Murale fixation of the lift support 2 12 Blocking plate 6 13 Housing roller 1 14 Cotter pin 1 15 Washer of blockage 1 16 Stop-fall (sold separately) 1 17 Strap 2 18 Control box 1 19 Screw TH M10 x 90 4 20 Screw TH M10 x 80 4 21 Screw TH M10 x 30 4 22 Screw TH M10 x 30 4 23 Flat washer Ø10L 36 24 Brake nut M10 18 25 Screw TH M8 x 20 1 26 Washer fan-shaped Ø8 | 1 | Front face of the adjustable goal | 1 |
| 4 Rear arm 2 5 Wall pivot 4 6 Wall support of the pivots points 2 7 Tree of lift 1 8 Bearing support 1 9 Roller support 1 10 Lift support 1 11 Murale fixation of the lift support 2 12 Blocking plate 6 13 Housing roller 1 14 Cotter pin 1 15 Washer of blockage 1 16 Stop-fall (sold separately) 1 17 Strap 2 18 Control box 1 19 Screw TH M10 x 90 4 20 Screw TH M10 x 80 4 21 Screw TH M10 x 30 4 22 Screw TH M10 x 30 4 23 Flat washer Ø10L 36 24 Brake nut M10 18 25 Screw TH M8 x 20 1 26 Washer fan-shaped Ø8 1 27 Screw With large rou | 2 | Net riser bar | 1 |
| 5 Wall pivot 4 6 Wall support of the pivots points 2 7 Tree of lift 1 8 Bearing support 1 9 Roller support 1 10 Lift support 1 11 Murale fixation of the lift support 2 12 Blocking plate 6 13 Housing roller 1 14 Cotter pin 1 15 Washer of blockage 1 16 Stop-fall (sold separately) 1 17 Strap 2 18 Control box 1 19 Screw TH M10 x 90 4 20 Screw TH M10 x 80 4 21 Screw TH M10 x 70 6 22 Screw TH M10 x 30 4 23 Flat washer Ø10L 36 24 Brake nut M10 18 25 Screw TH M8 x 20 1 26 Washer fan-shaped Ø8 1 27 Screw TH M6 x 20 8 28 Screw with | 3 | Front arm | 2 |
| 6 Wall support of the pivots points 2 7 Tree of lift 1 8 Bearing support 1 9 Roller support 1 10 Lift support 1 11 Murale fixation of the lift support 2 12 Blocking plate 6 13 Housing roller 1 14 Cotter pin 1 15 Washer of blockage 1 16 Stop-fall (sold separately) 1 17 Strap 2 18 Control box 1 19 Screw TH M10 x 90 4 20 Screw TH M10 x 80 4 21 Screw TH M10 x 70 6 22 Screw TH M10 x 30 4 23 Flat washer Ø10L 36 24 Brake nut M10 18 25 Screw TH M8 x 20 1 26 Washer fan-shaped Ø8 1 27 Screw TH M6 x 20 8 28 Screw with large round head M6 x 4 | 4 | Rear arm | 2 |
| 7 Tree of lift 1 8 Bearing support 1 9 Roller support 1 10 Lift support 1 11 Murale fixation of the lift support 2 12 Blocking plate 6 13 Housing roller 1 14 Cotter pin 1 15 Washer of blockage 1 16 Stop-fall (sold separately) 1 17 Strap 2 18 Control box 1 19 Screw TH M10 x 90 4 20 Screw TH M10 x 80 4 21 Screw TH M10 x 70 6 22 Screw TH M10 x 30 4 23 Flat washer Ø10L 36 24 Brake nut M10 18 25 Screw TH M8 x 20 1 26 Washer fan-shaped Ø8 1 27 Screw TH M6 x 20 8 28 Screw with large round head M6 x 4 | 5 | Wall pivot | 4 |
| 8 Bearing support 1 9 Roller support 1 10 Lift support 1 11 Murale fixation of the lift support 2 12 Blocking plate 6 13 Housing roller 1 14 Cotter pin 1 15 Washer of blockage 1 16 Stop-fall (sold separately) 1 17 Strap 2 18 Control box 1 19 Screw TH M10 x 90 4 20 Screw TH M10 x 80 4 21 Screw TH M10 x 70 6 22 Screw TH M10 x 30 4 23 Flat washer Ø10L 36 24 Brake nut M10 18 25 Screw TH M8 x 20 1 26 Washer fan-shaped Ø8 1 27 Screw TH M6 x 20 8 28 Screw with large round head M6 x 4 | 6 | Wall support of the pivots points | 2 |
| 9 Roller support 1 10 Lift support 1 11 Murale fixation of the lift support 2 12 Blocking plate 6 13 Housing roller 1 14 Cotter pin 1 15 Washer of blockage 1 16 Stop-fall (sold separately) 1 17 Strap 2 18 Control box 1 19 Screw TH M10 x 90 4 20 Screw TH M10 x 80 4 21 Screw TH M10 x 70 6 22 Screw TH M10 x 30 4 23 Flat washer Ø10L 36 24 Brake nut M10 18 25 Screw TH M8 x 20 1 26 Washer fan-shaped Ø8 1 27 Screw TH M6 x 20 8 28 Screw with large round head M6 x 4 | 7 | Tree of lift | 1 |
| 10 Lift support 1 11 Murale fixation of the lift support 2 12 Blocking plate 6 13 Housing roller 1 14 Cotter pin 1 15 Washer of blockage 1 16 Stop-fall (sold separately) 1 17 Strap 2 18 Control box 1 19 Screw TH M10 x 90 4 20 Screw TH M10 x 80 4 21 Screw TH M10 x 70 6 22 Screw TH M10 x 30 4 23 Flat washer Ø10L 36 24 Brake nut M10 18 25 Screw TH M8 x 20 1 26 Washer fan-shaped Ø8 1 27 Screw TH M6 x 20 8 28 Screw with large round head M6 x 4 | 8 | Bearing support | 1 |
| 11 Murale fixation of the lift support 2 12 Blocking plate 6 13 Housing roller 1 14 Cotter pin 1 15 Washer of blockage 1 16 Stop-fall (sold separately) 1 17 Strap 2 18 Control box 1 19 Screw TH M10 x 90 4 20 Screw TH M10 x 80 4 21 Screw TH M10 x 70 6 22 Screw TH M10 x 30 4 23 Flat washer Ø10L 36 24 Brake nut M10 18 25 Screw TH M8 x 20 1 26 Washer fan-shaped Ø8 1 27 Screw TH M6 x 20 8 28 Screw with large round head M6 x 4 | 9 | Roller support | 1 |
| 12 Blocking plate 6 13 Housing roller 1 14 Cotter pin 1 15 Washer of blockage 1 16 Stop-fall (sold separately) 1 17 Strap 2 18 Control box 1 19 Screw TH M10 x 90 4 20 Screw TH M10 x 80 4 21 Screw TH M10 x 70 6 22 Screw TH M10 x 30 4 23 Flat washer Ø10L 36 24 Brake nut M10 18 25 Screw TH M8 x 20 1 26 Washer fan-shaped Ø8 1 27 Screw TH M6 x 20 8 28 Screw with large round head M6 x 4 | 10 | Lift support | 1 |
| 13 Housing roller 1 14 Cotter pin 1 15 Washer of blockage 1 16 Stop-fall (sold separately) 1 17 Strap 2 18 Control box 1 19 Screw TH M10 x 90 4 20 Screw TH M10 x 80 4 21 Screw TH M10 x 70 6 22 Screw TH M10 x 30 4 23 Flat washer Ø10L 36 24 Brake nut M10 18 25 Screw TH M8 x 20 1 26 Washer fan-shaped Ø8 1 27 Screw TH M6 x 20 8 28 Screw with large round head M6 x 4 | 11 | Murale fixation of the lift support | 2 |
| 14 Cotter pin 1 15 Washer of blockage 1 16 Stop-fall (sold separately) 1 17 Strap 2 18 Control box 1 19 Screw TH M10 x 90 4 20 Screw TH M10 x 80 4 21 Screw TH M10 x 70 6 22 Screw TH M10 x 30 4 23 Flat washer Ø10L 36 24 Brake nut M10 18 25 Screw TH M8 x 20 1 26 Washer fan-shaped Ø8 1 27 Screw TH M6 x 20 8 28 Screw with large round head M6 x 4 | 12 | Blocking plate | 6 |
| 15 Washer of blockage 1 16 Stop-fall (sold separately) 1 17 Strap 2 18 Control box 1 19 Screw TH M10 x 90 4 20 Screw TH M10 x 80 4 21 Screw TH M10 x 70 6 22 Screw TH M10 x 30 4 23 Flat washer Ø10L 36 24 Brake nut M10 18 25 Screw TH M8 x 20 1 26 Washer fan-shaped Ø8 1 27 Screw TH M6 x 20 8 28 Screw with large round head M6 x 4 | 13 | Housing roller | 1 |
| 16 Stop-fall (sold separately) 1 17 Strap 2 18 Control box 1 19 Screw TH M10 x 90 4 20 Screw TH M10 x 80 4 21 Screw TH M10 x 70 6 22 Screw TH M10 x 30 4 23 Flat washer Ø10L 36 24 Brake nut M10 18 25 Screw TH M8 x 20 1 26 Washer fan-shaped Ø8 1 27 Screw TH M6 x 20 8 28 Screw with large round head M6 x 4 | 14 | Cotter pin | 1 |
| 17 Strap 2 18 Control box 1 19 Screw TH M10 x 90 4 20 Screw TH M10 x 80 4 21 Screw TH M10 x 70 6 22 Screw TH M10 x 30 4 23 Flat washer Ø10L 36 24 Brake nut M10 18 25 Screw TH M8 x 20 1 26 Washer fan-shaped Ø8 1 27 Screw TH M6 x 20 8 28 Screw with large round head M6 x 4 | 15 | Washer of blockage | 1 |
| 18 Control box 1 19 Screw TH M10 x 90 4 20 Screw TH M10 x 80 4 21 Screw TH M10 x 70 6 22 Screw TH M10 x 30 4 23 Flat washer Ø10L 36 24 Brake nut M10 18 25 Screw TH M8 x 20 1 26 Washer fan-shaped Ø8 1 27 Screw TH M6 x 20 8 28 Screw with large round head M6 x 4 | 16 | Stop-fall (sold separately) | 1 |
| 19 Screw TH M10 x 90 4 20 Screw TH M10 x 80 4 21 Screw TH M10 x 70 6 22 Screw TH M10 x 30 4 23 Flat washer Ø10L 36 24 Brake nut M10 18 25 Screw TH M8 x 20 1 26 Washer fan-shaped Ø8 1 27 Screw TH M6 x 20 8 28 Screw with large round head M6 x 4 | 17 | Strap | 2 |
| 20 Screw TH M10 x 80 4 21 Screw TH M10 x 70 6 22 Screw TH M10 x 30 4 23 Flat washer Ø10L 36 24 Brake nut M10 18 25 Screw TH M8 x 20 1 26 Washer fan-shaped Ø8 1 27 Screw TH M6 x 20 8 28 Screw with large round head M6 x 4 | 18 | Control box | 1 |
| 21 Screw TH M10 x 70 6 22 Screw TH M10 x 30 4 23 Flat washer Ø10L 36 24 Brake nut M10 18 25 Screw TH M8 x 20 1 26 Washer fan-shaped Ø8 1 27 Screw TH M6 x 20 8 28 Screw with large round head M6 x 4 | 19 | Screw TH M10 x 90 | 4 |
| 22 Screw TH M10 x 30 4 23 Flat washer Ø10L 36 24 Brake nut M10 18 25 Screw TH M8 x 20 1 26 Washer fan-shaped Ø8 1 27 Screw TH M6 x 20 8 28 Screw with large round head M6 x 4 | 20 | Screw TH M10 x 80 | 4 |
| 23 Flat washer Ø10L 36 24 Brake nut M10 18 25 Screw TH M8 x 20 1 26 Washer fan-shaped Ø8 1 27 Screw TH M6 x 20 8 28 Screw with large round head M6 x 4 | 21 | Screw TH M10 x 70 | 6 |
| 24 Brake nut M10 18 25 Screw TH M8 x 20 1 26 Washer fan-shaped Ø8 1 27 Screw TH M6 x 20 8 28 Screw with large round head M6 x 4 | 22 | Screw TH M10 x 30 | 4 |
| 25 Screw TH M8 x 20 1 26 Washer fan-shaped Ø8 1 27 Screw TH M6 x 20 8 28 Screw with large round head M6 x 4 | 23 | Flat washer Ø10L | 36 |
| 26 Washer fan-shaped Ø8 1 27 Screw TH M6 x 20 8 28 Screw with large round head M6 x 4 | 24 | Brake nut M10 | 18 |
| 27 Screw TH M6 x 20 8 28 Screw with large round head M6 x 4 | 25 | Screw TH M8 x 20 | 1 |
| 28 Screw with large round head M6 x 4 | 26 | Washer fan-shaped Ø8 | 1 |
| 3 | 27 | Screw TH M6 x 20 | 8 |
| 20 | 28 | Screw with large round head M6 x | 4 |
| | | 20 | |
| 29 Washer fan-shaped Ø6 8 | 29 | Washer fan-shaped Ø6 | 8 |
| 30 Brake nut M6 4 | 30 | Brake nut M6 | 4 |
| 31 Strap of suspension of the net 3 | 31 | Strap of suspension of the net | 3 |

INSTRUCTION OF USES:

- This goal is usable for Handball, football of Hockey indoor.
- The goal must be fixed on the wall or on a lining
- Always use the electric deck, viewing the goal and be sure that there is nobody below.
- During the arranging in game position, be two people to guide it into the wedges on the ground.

MAINTENANCE (Periodic)

- Check the tightening
- Check the welds
- No special maintenance need to be expected on the electrical reel.
- Lubricated mechanism for life. The special lubricant must not never be changed.
- All disassembly of the housing cover engender the cancellation of the guarantee.



SUPPLY:

- Supply voltage: 230V

- Protection :10A - Power : 940 W

- Cabling TGBT/Reel: 3 G 2,5 mm²

- Cabling reel/control box : 5 G 1

mm²

- Passage of the supply cables from the TGBT to the charge of the electricity lot or to your charge (following the norm NFS 52-400)

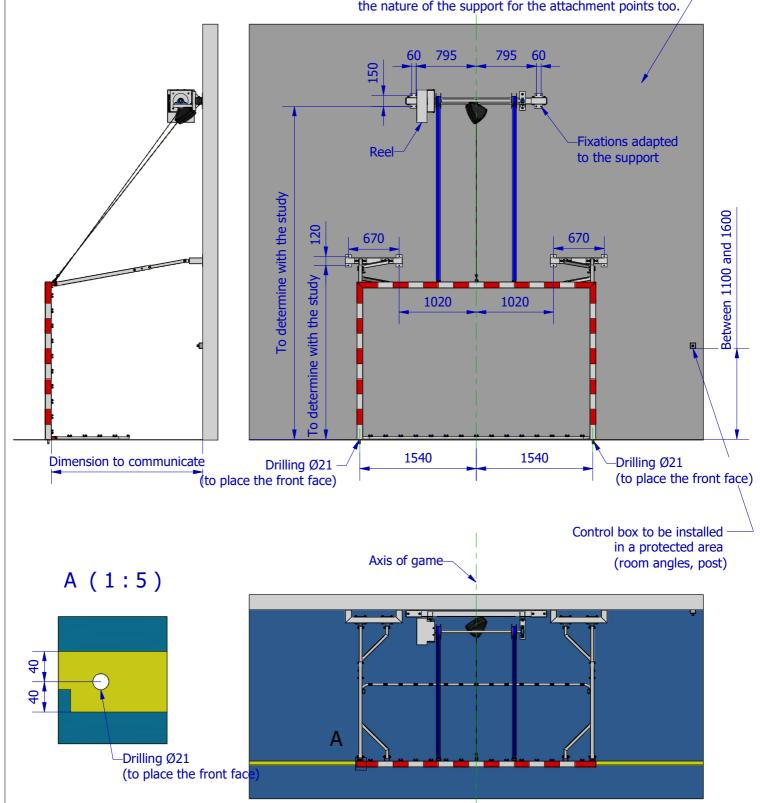


H4027E

RETRACTABLE ELECTRICAL HANDBALL GOALS

1: Establishment

For any order, thank you to provide us a photoof the location expected for the establishment of the goal. A dimension survey is also necessary, the nature of the support for the attachment points too.



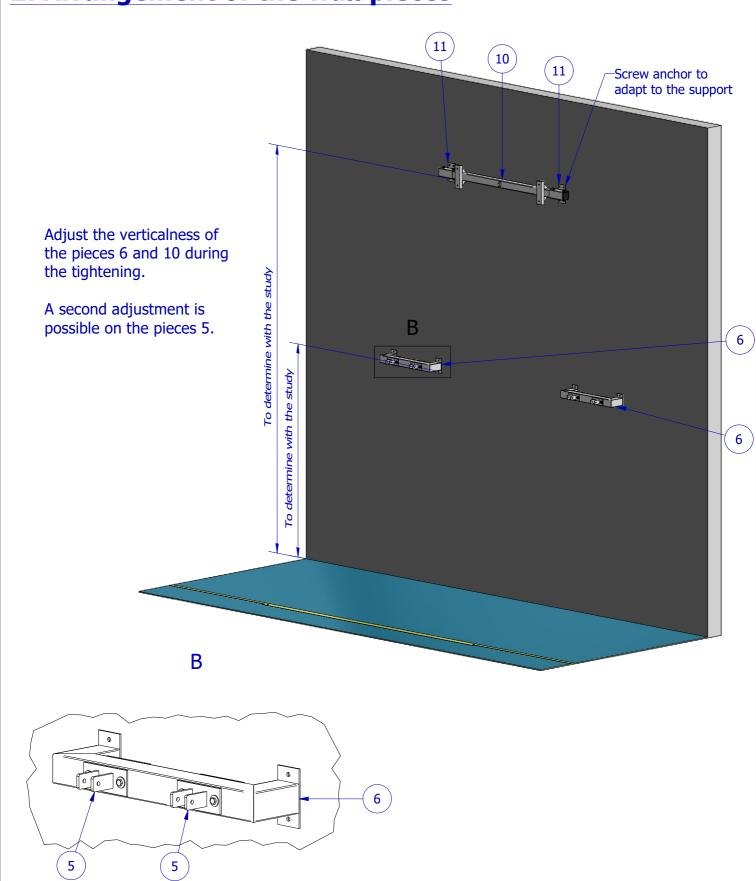




H4027E

RETRACTABLE ELECTRICAL HANDBALL GOALS

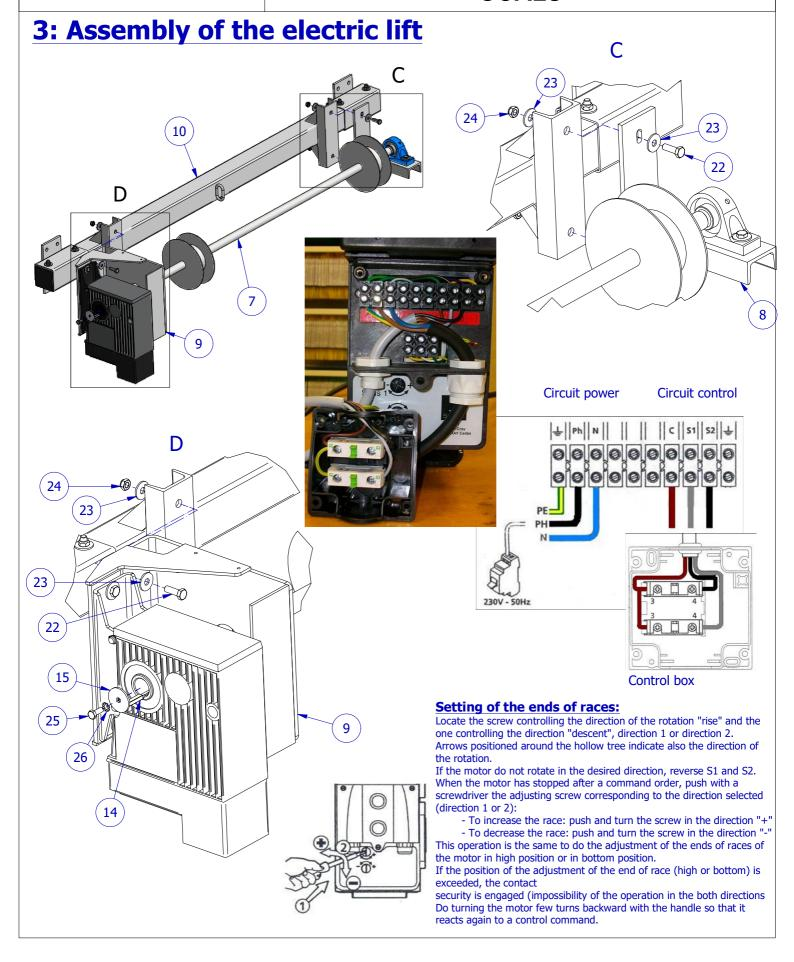
2: Arrangement of the wall pieces





H4027E

RETRACTABLE ELECTRICAL HANDBALL GOALS



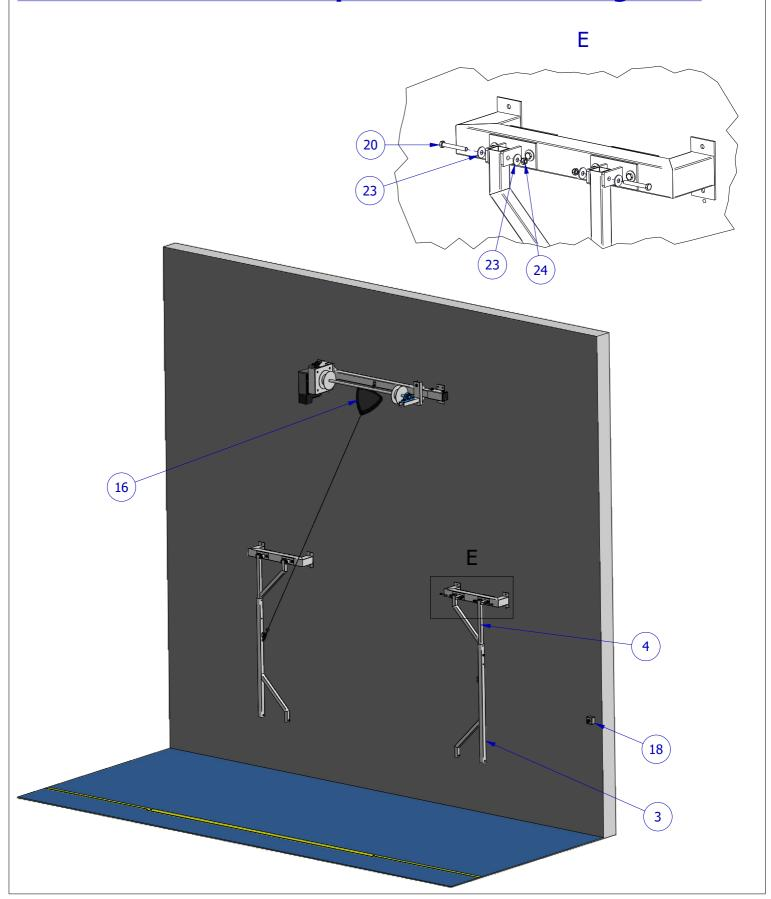




H4027E

RETRACTABLE ELECTRICAL HANDBALL GOALS

4: Installation of the stop-fall and of the lifting arms





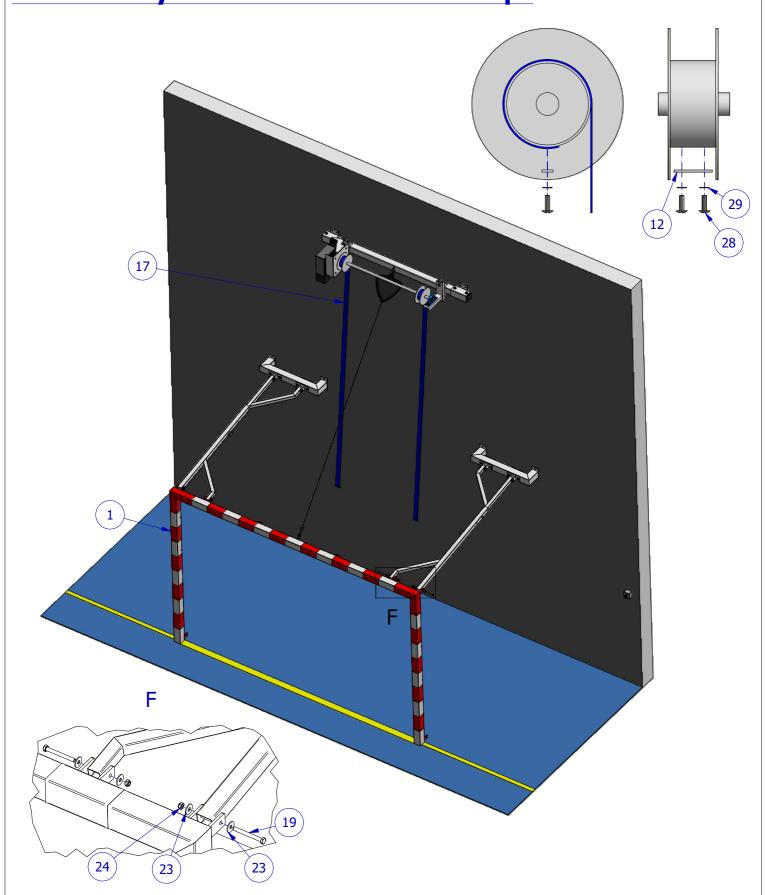
H4027E

6/8

49370 SAINT CLEMENT DE LA PLACE Tél: 02 41 77 03 86 Fax: 02 41 77 02 77 www.martysports.com

RETRACTABLE ELECTRICAL HANDBALL GOALS

5: Assembly of the front face and straps



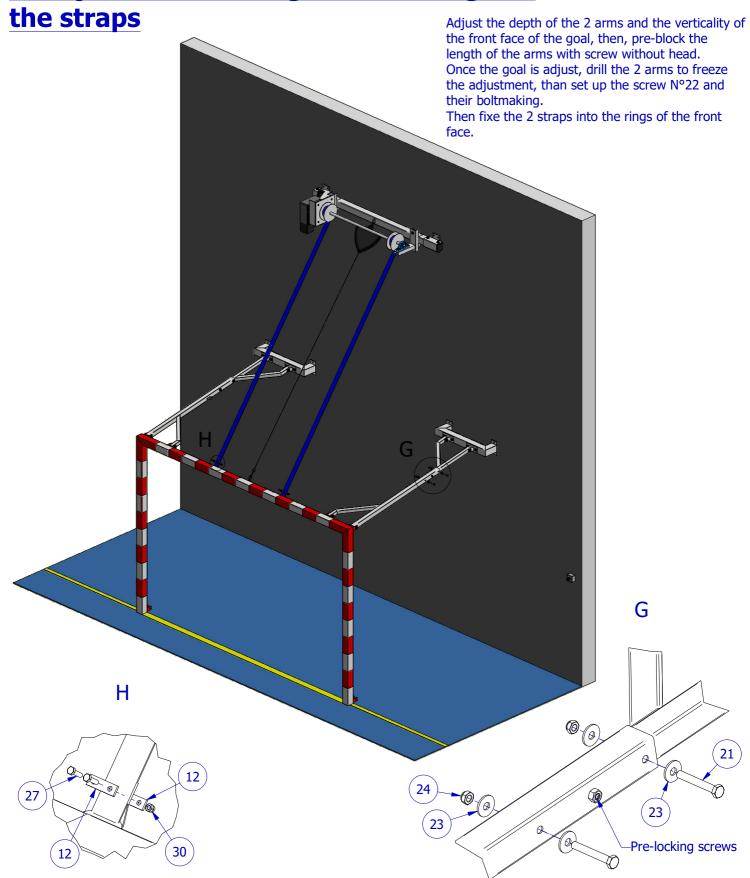


Tél: 02 41 77 03 86 Fax: 02 41 77 02 77 www.martysports.com

H4027E

RETRACTABLE ELECTRICAL HANDBALL **GOALS**

6: Adjustment of the goal and fixings of







H4027E

RETRACTABLE ELECTRICAL HANDBALL GOALS

7: Assembly of the net riser and finishings

